


ÖKOLOGISCHE FLÄCHENBELÄGE

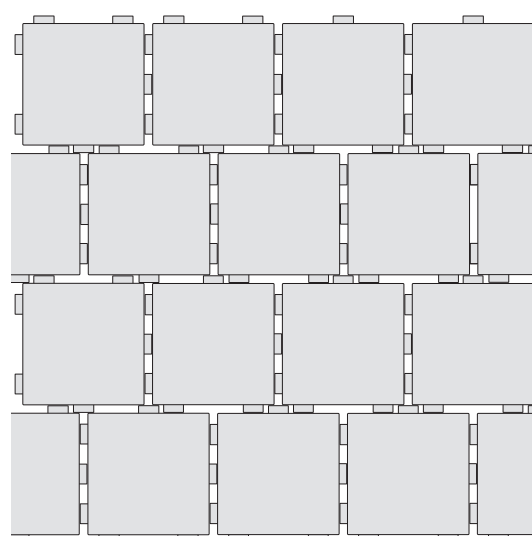
Verlegemuster



Rima_VM_01 - Drainfuge: 13 mm

Steinbedarf:

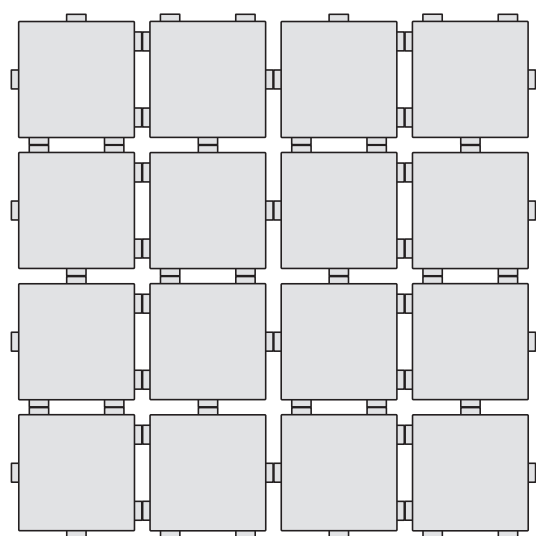
20,9/20,9 cm ca. 22,8 St./m²



Rima_VM_02 - Drainfuge: 13 mm

Steinbedarf:

20,9/20,9 cm ca. 22,8 St./m²



Rima_VM_03 - Rasenfuge: 25 mm

Steinbedarf:

22,0/22,0 cm ca. 20,4 St./m²